

FIRESTOP BLOCK CFS-BL

Technical Manual

European Technical Assessment ETA N° 13/0099



FIRESTOP BLOCK CFS-BL



Applications

- Temporary or permanent passive fire sealing around cables, cable bundles and cable trays in wall and floor openings
- Firestopping penetrations for cables, cable bundles and cable trays
- Firestopping penetrations for coaxial cables
- Optimal for rooms with dust- and fiber-free requirements and areas with frequent retrofitting, such as server rooms, laboratories and hospitals
- Firestopping penetrations for non-combustible (metal) pipes with mineral wool and flexible elastomeric foam insulation

Advantages

- Easier maintenance and possible retrofitting of cables is possible
- Economical installation firestop blocks arrive pre-cured and ready to use
- Dust-, fiber-, halogen- and solvent-free
- Can be combined with CFS-F FX flexible firestop foam
- Very good seismic features
- Hilti Clean-Tec



Product Packaging Content Item number Firestop Block CFS-BL 1 firestop block 2062863

Accessories

Product	Packaging	Content	Item number
Firestop Filler mastic CFS-FIL	cartridge	310 ml	2052899
Firestop Putty bandage CFS-P BA	roll	5 m	2062876
Firestop Foam CFS-F FX	cartridge	300 ml	429802

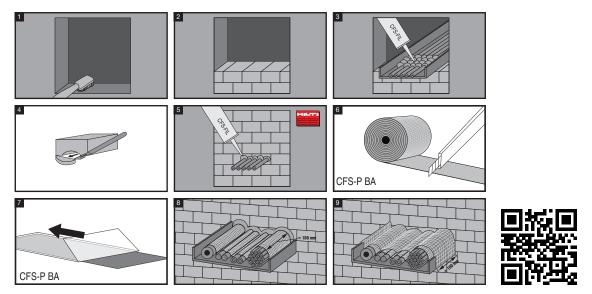
Technical Data

Dimensions	200 mm × 130 mm × 50 mm
Chemical basis	polyurethane
Color	Red
Reaction to fire class	E
Storage temperature	–5 – +40 °C
Application temperature	+5 – +40 °C
Temperature resistance	–15 – +60 °C
Shelf life	Not relevant
Can be painted	Yes



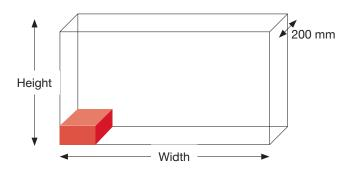


INSTALLATION INSTRUCTIONS



For some applications, firestop putty bandage CFS-P BA must be installed to upgrade the firestop classification to EI 120 (see pictures 6–9).

Consumption guide		
Opening size		Number of
Width (mm)	Height (mm)	CFS-BL
200	200	7
300	300	15
500	500	40
700	500	55
1000	700	109
1000	1000	155





GENERAL INFORMATION

Partition	Flexible wall	Rigid wall	Rigid floor
Base material thickness (t⊧)	≥ 100 mm	≥ 100 mm	≥ 150 mm
Seal thickness	200 mm (aperture framing or beading required)		
Opening size	1000 mm x 1000 mm 1000 mm x 700 mm		1000 mm x 700 mm
Gap filler	CFS-FIL		
Penetration	Single cable and cable bundles, cable trays, small steel and plastic conduits, insulated steel and copper pipes (with mineral wool and Armaflex insulation)		

MAIN APPROVED APPLICATIONS





Penetration: cables*	Cable Ø	Flexible wall	Rigid wall	Rigid floor
All sheathed cables*	≤ 80	EI 90 (EI 120 with CFS-P BA in addition)		
Tied cables* bundles Ø 100 mm	≤ 21	EI 120		
Non-sheathed cables	≤ 24	EI 60 (EI 120 with CFS-P BA in addition)		
Waveguide, coaxial cables**	27.8 - 59.9	EI 120-U/C with CFS-CT 0.7 mm thick150 mm length		
Penetration: conduits	Conduit Ø mm	Flexible wall	Rigid wall	Rigid floor
Plastic conduits and tubes with or without cables	≤ 16	EI 120-U/U		
Steel conduits and tubes with or without cables	≤ 16	EI 120-C/U		
Flexible conduits PO*** without cables	16 – 20			
Flexible conduits PO*** with cables	16 – 40	EI 120-U/U		
Flexible conduits PVC*** with or without cables	16 – 20			
Rigid conduits PO / PVC*** with or without cables	16 – 40			
Bundles (Ø ≤ 100 mm) of conduits	≤ 20			

**

All sheathed cable types currently and commonly used in building practice in Europe (e.g. power, control, signal, telecommunication, data, optical fiber cables). RFS Cellflex: LCF 78-50 JA Ø 27.8 mm, LCF 214-50 J Ø 59.9 mm; RFS Helifex HCA 78-50 JFNA Ø 28.0 mm, HCA 158J Ø 59.9 mm; RFS Radialflex RLKW 78-50 Ø 28.5 mm, RLKU 158-50 JFLA Ø 48.2 mm. PO: polyolefin (PE, PP, PPE, PPO); PVC: polyvinyl chloride.

Excerpt of ETA document. Check the exact field of application for each penetration (type, diameter) in the ETA 13/0099 document. For wall installation, maximum distance of 1st service support is 250 mm. For floor installation, maximum distance of 1st service support is 230 mm.

10/21



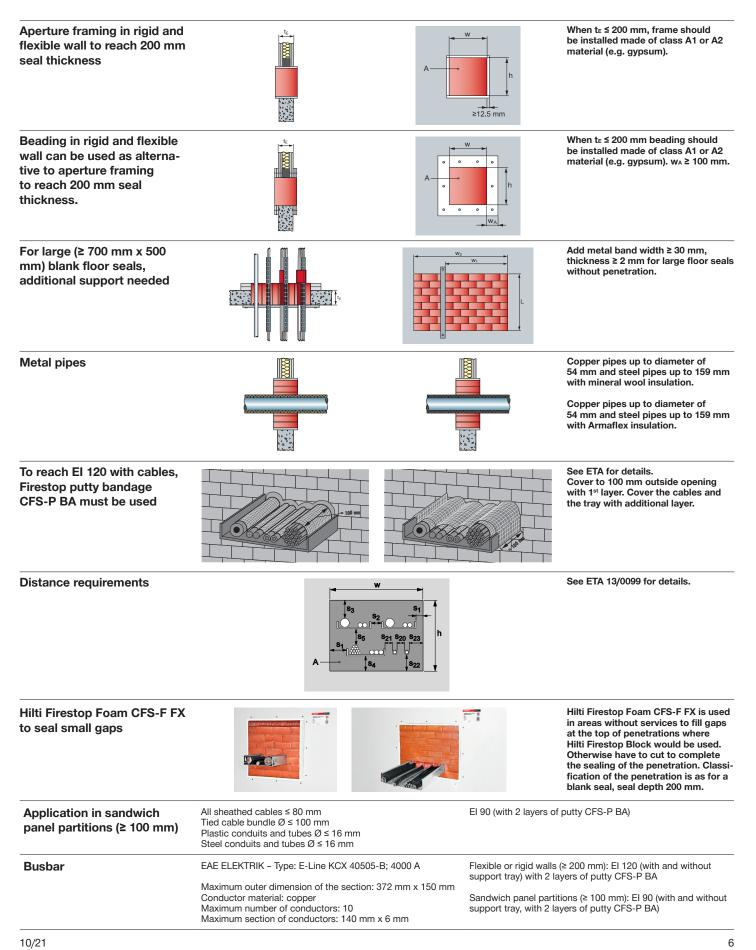
MAIN APPROVED APPLICATIONS

No penetration	Max. opening size (mm)	Flexible walls	Rigid walls	Rigid floors
Blank seal	1000 × 1000	EI 120	EI 120	-
Blank seal	500 × 700	-	-	El 120
Blank seal with supporting structures	1000 × 700	_	_	El 120
Blank seal without supporting structures	1000 × 700	-	_	EI 60





OTHER APPROVED SOLUTIONS







CHARACTERISTICS OF CFS-BL

Characteristics	Assessment of characteristics	Norm, standard, test
Air permeability	Resistance to static pressure: impermea- ble (lengthwise and crosswise)	EN 1026
Health and the environment Dangerous substances	Clean-Tec Below any respective occupational exposure limits as far as such limits exist (compared with the list of dangerous substances of the European Commis- sion)	Hilti Clean-Tec criteria Material safety data sheet
Protection against noise Airborne sound insulation	CFS-BL = R _w (C; Ctr) = 51 (-1; -5) dB	EN ISO 140-3
Safety in use Mechanical resistance and stability resistance to impact / movement	No performance figures determined. Large floor seals or wall penetrations must be protected to avoid risk of injury to people, e.g. by installing a metal sheet or wire mesh.	
Thermal properties	Thermal conductivity λ = 0.089 W/mK and thermal resistance R = 0.563 m ² K/W	EN 12667
Electrical properties	Electrical volume resistivity: 2.17E+9 (± 0.5) Ω cm	DIN IEC 60093 (VDE 0303 Part 30):1993- 12
Durability and serviceability	Category Y ₁ (products intended for use at temperatures between - 5 °C and + 70 °C with exposure to UV but without exposure to rain.)	EAD 350454-00-1104
Reaction to fire	Class E	EN 13501-1



Hilti Corporation 9494 Schaan, Liechtenstein P +423-234 2965

www.facebook.com/hiltigroup www.hilti.group